

Transforming lives through excellent education

Jackson Public Schools Commitment 4: Joyful Learning Environments

Office of Climate and Wellness December 7, 2021 Board Meeting

Jackson Public Schools Vision and Mission



<u>Vision-</u> Jackson Public Schools prepares scholars to achieve globally, to contribute locally, and to be fulfilled individually.



<u>**Mission</u>**- Jackson Public Schools develops scholars through world-class learning experiences to attain an exceptional knowledge base, critical and relevant skill sets, and the necessary dispositions for great success.</u>



<u>**Core Values</u>** - At Jackson Public Schools, we believe in the importance of equity, excellence, growth mindset, relationships, relevance, and positive and respectful cultures.</u>

Objectives

- Analyze & compare current data trends(2021 - 2022) with 2018 - 2019 and 2019-2020 school years
- Share updates on key initiatives





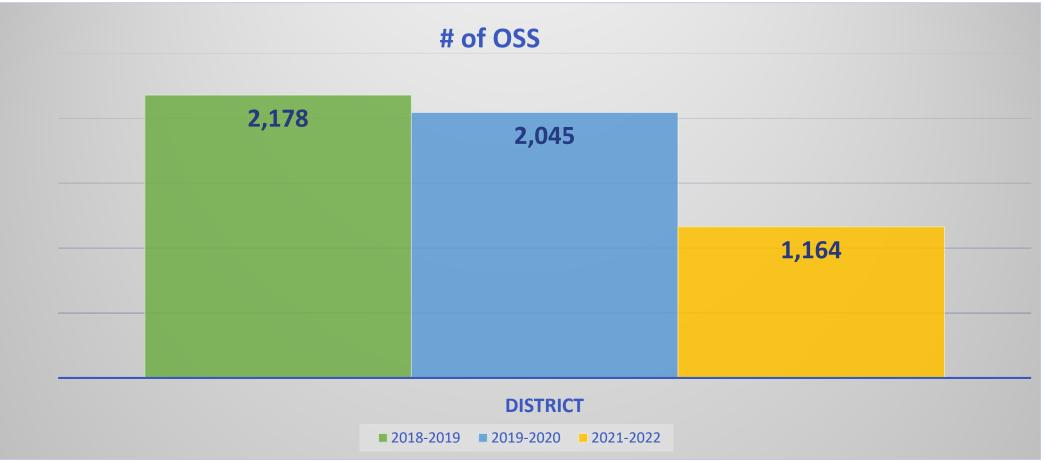


JACKSON PUBLIC SCHOOLS

Data Trends

Out of School Suspensions August, September, October

Ę





Out of School Suspensions August, September, October

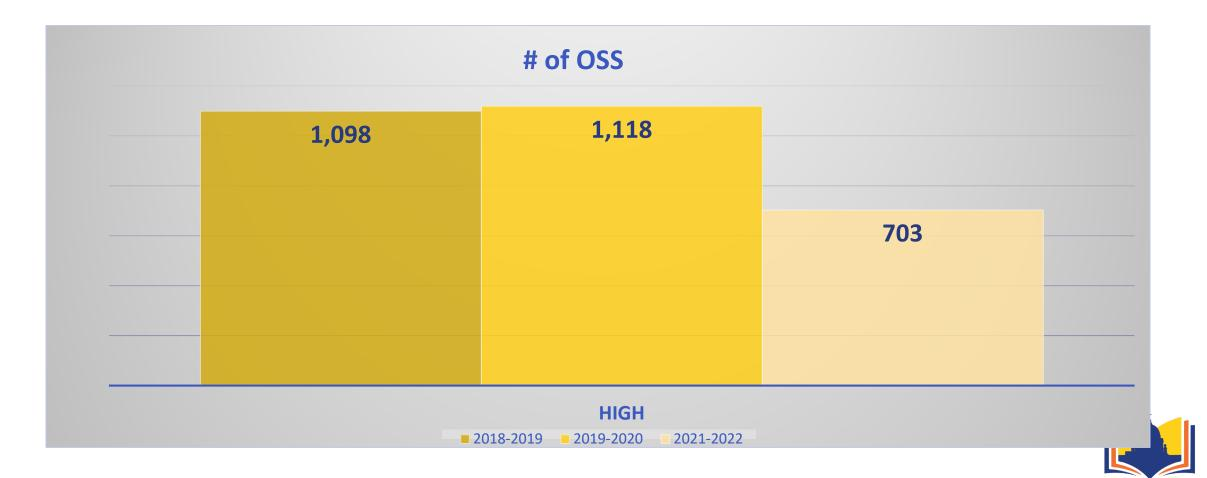
	# of OSS		
 228			
	189		
		51	
	ELEMENTARY		
	2018-2019 2019-2020 2021-2022		

Out of School Suspensions August, September, October

	# of OSS	
<mark>852</mark>	738	
		410
	MIDDLE	
	■ 2018-2019 ■ 2019-2020 ■ 2021-2022	



Out of School Suspensions August, September, October

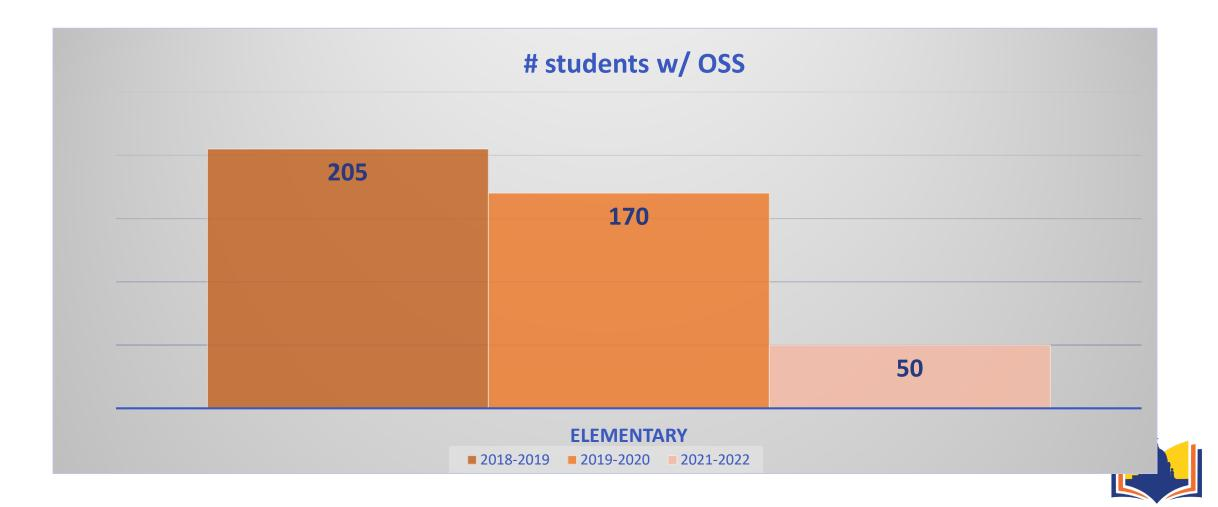


Students Receiving OSS August, September, October

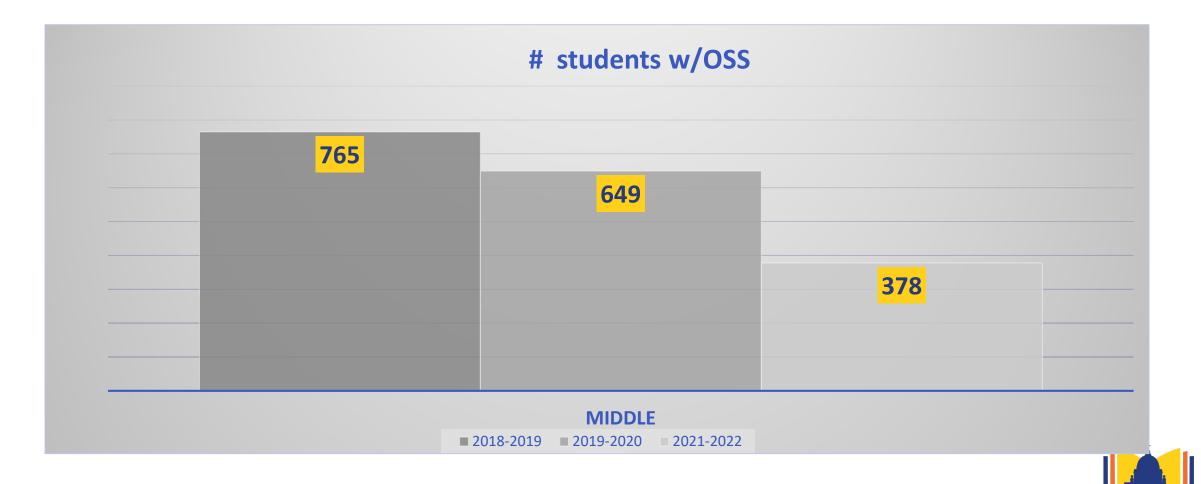
# students w/OSS							
1,933	1,812						
		1,060					
DISTRICT 2018-2019 2019-2020 2021-2022							



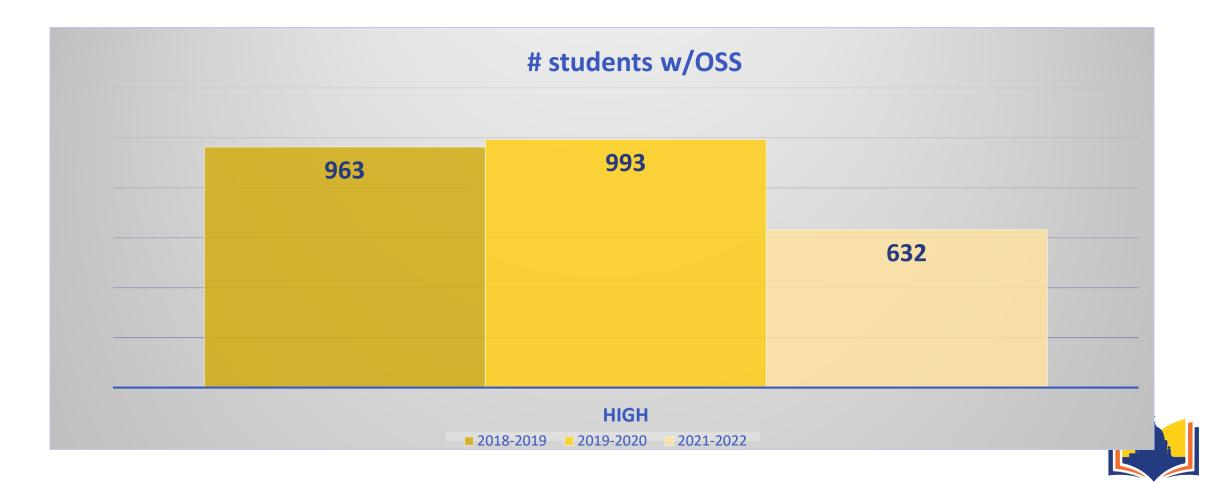
Students Receiving OSS August, September, October



Students Receiving OSS August, September, October



Students Receiving OSS August, September, October





Top Schools for Suspensions
Elementary
2021-2022

School Name	Enrollment	# of OSS	# of Students w/OSS	% of Students w/OSS
Baker	207	4	4	1.9%
McLeod	439	8	8	1.8%
Oak Forest	325	4	4	1.2%
Smith	217	4	4	1.8%
Sykes	290	9	9	3.1%
Walton	385	4	4	1.0%





Suspensions for Middle School Division 2021-2022

School Name	Enrollment	# of OSS	# of Students w/OSS	% of Students w/OSS
Bailey APAC	320	3	3	0.9%
Blackburn	600	53	50	8.3%
Brinkley	386	95	85	22.0%
Cardozo	614	46	41	6.7%
Chastain	505	52	50	9.9%
Kirksey	249	17	17	6.8%
Northwest IB	244	9	9	3.7%
Peeples	304	31	29	9.5%
Powell	344	56	51	14.8%
Whitten	357	49	44	12.3%



Suspensions for High Schools 2021-2022

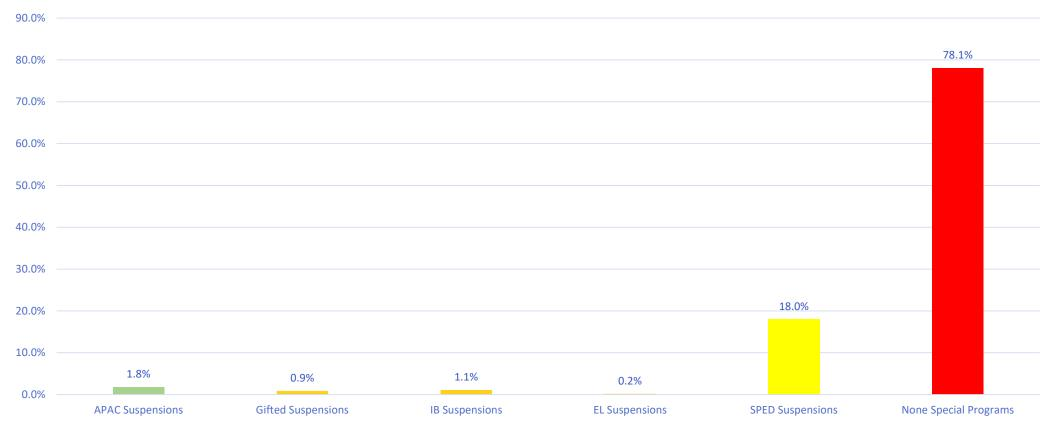
School Name	Enrollment			% of Students w/OSS
Callaway	924	22	22	2.4%
Jim Hill	890	33	32	3.6%
Forest Hill	953	41	38	4.0%
Lanier	566	53	50	8.8%
Murrah	1362	214	188	13.8%
Provine	781	151	139	17.8%
Wingfield	633	189	163	25.8%



Subgroup Out of School Suspensions

Ę

Percent of Suspensions (Aug., Sept. and Oct.)





Top 5 OSS Infractions

2018-2019

Ē

2019-2020

2021-2022

# of Infractions	Discipline Infraction	# of Infractions	Discipline Infraction	# of Infractions	Discipline Infraction
500	1. Inappropriate Behavior	527	1. Disruption	507	1. Disrespect Towards Others
395	2. Cutting Class	436	2. Disrespect Towards Others	313	2. Fighting
84	3. Electronic Device Violation	371	3. Truancy	251	3. Truancy
58	4. Late to Class/Tardy	86	4. Internet/Computer Misuse/Electronic	36	4. Attack (Physical)
44	5. Abusive Language to Student	57	5. Dress Code/School Uniform	31	5. Disruption
1,081	Total	1,477	Total	1,138	Total for Top 5



Discipline Cases

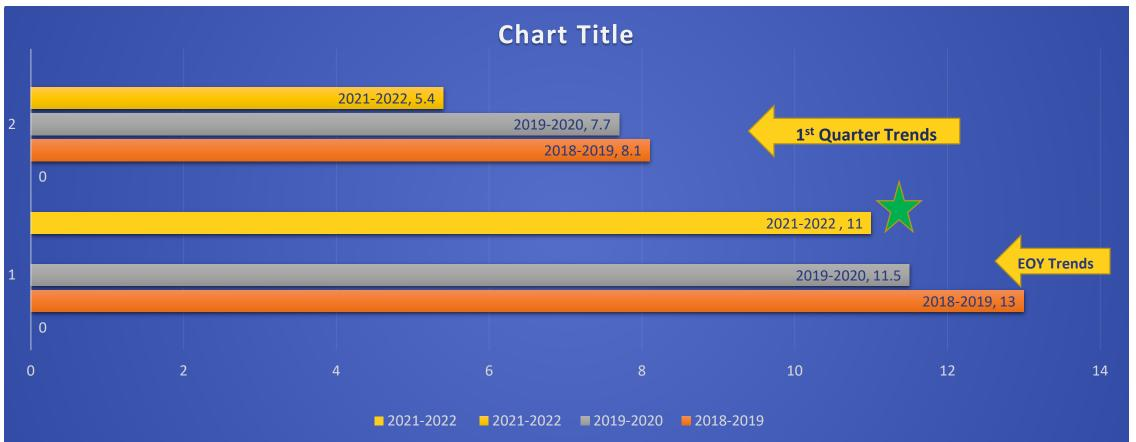
Alternative Placement



AREA	SCHOOL YEAR	AUGUST	SEPTEMBER	OCTOBER	Total Quarterly Cases	Difference
ELEMENTARY	2018-2019	1	2	2	5	
	2019-2020	0	3	1	4	-1
	2021-2022	2	1	0	3	-1
MIDDLE	2018-2019	9	23	29	61	
	2019-2020	10	8	12	30	-31
	2021-2022	4	15	6	25	-5
HIGH	2018-2019	17	28	37	82	
	2019-2020	36	33	31	100	+18
	2021-2022	19	24	25	68	-32
CAPITAL CITY	2018-2019	0	2	4	6	
ALTERNATIVE	2019-2020	0	1	0	1	-5
	2021-2022	0	0	0	0	-1
DISTRICT	2018-2019	27	55	72	154	
	2019-2020	46	45	44	135	-19
	2021-2022	25	40	31	96	-39

ON TRACK - Strategic Plan Goal: 10% or fewer students suspended by 2024

₩





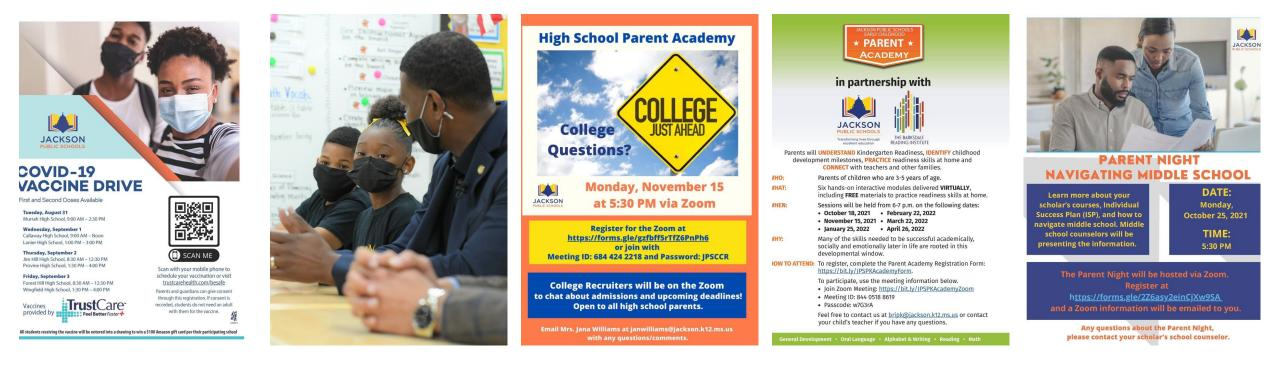


Commitment #4

Joyful Learning Environment



Engaging families to support scholars' well-being and development



Engaging families to support scholars' well-being and development

- JPS partners with various medical facilities to provide students with Covid-19 vaccinations.
- JPS Partners with Barksdale Reading Institute to provide reading strategies for families.
- Focused parent academies are held at the elementary, middle, and high school division.



District accountability model for school climate and wellness





Your voice matters!

Tell us what is working and what can be improved with regard to:

- Meals
- Childcare
- Health & Well-Being
- Technology & Internet

Access

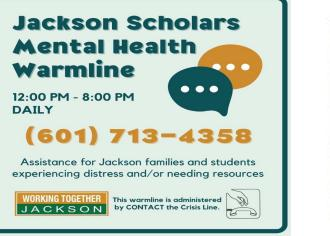



District accountability model for school climate and wellness

- Parents with children in grades K-6th completed a survey regarding their preference mode for learning.
- JPS administers a Comprehensive Needs Assessment to all stakeholders to gauge satisfaction of facilities, safety, and relationships between staff and students.



Fostering relationships between scholars and caring adults













Fostering relationships between scholars and caring adults

- Schools continue to utilize Talk About the Problems (TAP) to mediate conflicts with peers.
- Positive Behavior Interventions & Support (PBIS)
- JPS partners with external providers to promote mental health and wellness
- JPS hosts events that encourage interaction between scholars and adults





Researching and implementing a district-wide framework to address Social-Emotional Learning (SEL)



Researching and implementing a district -wide framework to address Social -Emotional Learning (SEL)

- Counselors currently provide monthly SEL lessons for discussions during designated times.
- Staff members receive professional development on the five SEL competencies, trauma informed practices and self-care.
- Student representation/student voice
- JPS administration will seek approval to implement a districtwide SEL curriculum.



Fostering learning experiences that are fun and deeply engaging



Fostering learning experiences that are fun and deeply engaging

- A3 Summer Camp
- After School Learning Experiences
- College Spirit Week
- Clubs, sports, arts integration
- Learning gardens



Key Takeaways

- Overall, the number of disciplinary infractions with the consequence of out of school suspensions are down significantly from the previous years.
- The District's commitment to provide joyful learning environments, implement Social Emotional Learning, promoting positive relationships with scholars and adults while engaging in fun and meaningful activities continues to produce positive results.
- We are **ON TRACK** to meet this year's strategic plan goal to reduce the percentage of student suspensions to 11% or fewer.





Questions?

Thank you

